Yr10 GCSE Information Evening

14th November 2024



Mr Hodgson Miss Smith

Miss Carnell



Where we are now



August 2024 to July 2025

27 weeks

9 weeks gone

1/3 of the year gone



September														
М	Т	W	Т	F	S	S								
						1								
2	3	4	5	6	7	8								
9	10	11	12	13	14	15								
16	17	18	19	20	21	22								
23	24	25	26	27	28	29								
30														

_														
23	24	25	26	27	28	29		28	29	30	31			
30														
		De	ceml	ber						Ja	nua	ry		
М	Т	W	Т	F	S	S		М	Т	W	Т	F	S	S
						1				1	2	2	1	5
2	3	4	5	6	7	8		6	7	8	9	10	11	12
9	10	11	12	13	14	15		13	14	15	16	17	18	19
16	17	18	19	20	21	22		20	21	22	23	24	25	26
12	24	25	26	27	28	29		27	28	29	30	31		
	о И 2	M T 2 3 9 10 6 17	De VI T W 2 3 4 9 10 11 16 17 18	December 1	December M T W T F 2 3 4 5 6 9 10 11 12 13 6 17 18 19 20	December M T W T F S 2 3 4 5 6 7 9 10 11 12 13 14 6 17 18 19 20 21	December M T W T F S S 1 2 3 4 5 6 7 8 9 10 11 12 13 14 15 6 17 18 19 20 21 22	December M T W T F S S 1 2 3 4 5 6 7 8 9 10 11 12 13 14 15 6 17 18 19 20 21 22	December M T W T F S S M 1 2 3 4 5 6 7 8 9 10 11 12 13 14 15 13 6 17 18 19 20 21 22 20	December M T W T F S S M T 1 1 2 3 4 5 6 7 8 9 10 11 12 13 14 15 6 17 18 19 20 21 22 20 21	December Ja M T W T F S S M T W 1 2 3 4 5 6 7 8 9 10 11 12 13 14 15 6 17 18 19 20 21 22 20 21 22	December M T W T F S S M T W T 1 1 2 2 3 4 5 6 7 8 9 10 11 12 13 14 15 6 17 18 19 20 21 22 20 21 22 23	December M T W T F S S 1 1 2 2 3 4 5 6 7 8 9 10 11 12 13 14 15 6 17 18 19 20 21 22 20 21 22 23 24	December M T W T F S S 1 2 3 4 5 6 7 8 9 10 11 12 13 14 15 6 17 18 19 20 21 22 2 3 24 25

14 15 16 17 18 19 20

	February														
M	Т	W	Т	F	S	S									
		1	2												
3	4	5	7	8	9										
				14											
17	18	19	20	21	22	23									
24	25	26	28												

	March														
M	Т	W	Т	F	S	S									
		1	2												
3	4 5 6 7 8 9														
10	11	12	13	14	15	16									
17	18	19	20	21	22	23									
24	25	26	27	28	29	30									
31															

April														
М	Т	W	Т	F	S	S								
	_	_	3		_	6								
7	8	9	10 17	11	12	13								
14	15	16	17	18	19	20								
21	22	23	24	25	26	27								
28	29	30												

May														
M	Т	W	Т	F	S	S								
			1	2	3	4								
5	6	7	R	q	10	11								
12	13	14	15	16	17	18								
19				23		25								
26	27	28	29	30	31									

	June														
M	Т	W	Т	F	S	S									
						1									
2	3	4	5	6	7	8									
9	10	11	12	13	14	15									
16	17	18	19	20	21	22									
23	24	25	26	27	28	29									
30															

			July			
М	Т	W	Т	F	S	S
	1	2	3	4	5	6
7	8	9	10	11	12	13
14	15	16	17	18	19	20
21	22	23	24	25	26	27
28	29	30	31			
				_		




RAG





2024 Cohort (Year 10)	ENGLISH AND MATHS HIGHISH LANGUAGE JOCKES 1-1 JOCKES 1-1 HATHS JOCKES 1-1	SCIENCE (GCSES: 4) 3-4) PHYSICS (GCSES:4) 4) PREMICH (GCSES:4)	PINEART (CCSE3-) PHOTOGRAPHY CREATIVE HEDIA PRODUCTION DOCING CARE (PROPOSE CATERING POPCE (PATERING) (PATER
Prograzz RAG	amon amon amon	33 33 31 H B	1273 E 2 2 3 1 1 1 1 2 2 3 3 3 3 1 M 1 2 2 3 3 3 1 M 1 2 3 3 3 3 3 1 M 1 2 3 3 3 3 3 3 1 M 1 2 3 3 3 3 3 3 1 M 1 3 3 3 3 3 3 3 1 M 1 3 3 3 3
Payille: 317 PP payille: 23 [32X] PROGESS 8	*** *** *** *** *** *** *** *** *** **	-0.31 +0.26 -0.27 +0.15 -0.68 +0.09 -0.87	+0.44 -0.34 +0.11 +0.31 +0.03 -0.56 +0.36 -0.58

+0.58 <mark>-2.59</mark> +1.67 +0.97 +1.5		77 77 +0.64 7 6 -0.36	D2 D2 +0.73 D2 D2* +2.23
+0.98 -1.00 +0.60 +1.69 +1.8 -2.09 -3.65 -1.85 -2.16 -1.19	5 6 5 <mark>-1.15</mark> 6 6 4 <mark>-1.85</mark>	55 55 +0.69 5 6 +1.69 66 44 -1.82 6 3 -2.82	M2 M2 +0.85
-0.74 -2.65 -0.59 -0.17 -0.1 +1.69 -1.24 +2.70 +2.73 +1.9		55 44 -0.50 5 5 +0.50 5 5 +0.50 6 8 +2.73 6 7 +1.73 6 9 +3.73 6 6 6 +0.73 6 6 +0.73	M2 D2 *1.60 5 5 +0.20 M2 P2 *0.80 4
-0.62 -2.50 -0.40 -0.64 +0.5	5 5 +0.00 5 5 4 -0.40	55 44 -0.31 5 2 -2.31	M2 M2 +0.85 5 5 +0.35
•0.22 -0.95 -0.37 •0.93 •0.6 -4.02 -4.49 -3.81 -3.71 -4.1	5 5 4 -3.81	33 33 41.26 3 2 40.26 44 4 4 4 4 4 4 4 4 4 4 4 4 4 4 4 4 4	3 U -2.32 3 3 -0.68 P2 U -4.16 5 5 5
-0.12 -3.22 +0.14 +0.74 +0.9 +0.66 -1.65 +0.42 +0.83 +2.2		55 55 +0.50 5 6 +1.07 8 8 +0.07 8 8 +0.07 5 5 5 +0.50 5 6 +1.50	D2* D2* +0.90 S
	× 6 × × 5	x 65 x 4	D2 P2 1
-1.45 -3.34 -0.82 -1.41 -0.6 -0.69 -2.66 +0.02 -0.56 +0.0	6 6 4 -1.34 6 5 4 -0.82 2 5 4 -0.66 5 5 4 +0.02	55 43 -1.25 5 3 -1.75 44 33 -0.90 4 4 4 +0.10	M2 P2 -0.99 M2 P2 -0.99 4 5 +0.01 2 1 1 1 1 1 1 1 1 1 1 1 1 1 1 1 1 1 1
+1.22 -1.10 +2.30 +2.23 +1.0 +0.65 -0.69 +0.70 +0.95 +1.2	2 4 5 +1.41 4 4 5 +2.30 11 3 3 +0.82 3 3 2 +0.70	33 33 +1.26 4 +1.23 4 5 +2.23 4 4 4 +1.23 4 3 +0.23 3 32 +0.26	3 3 +0.88 Mtl P2 +1.88 3 3 3 +0.88 1
-0.49 -2.87 +0.91 -0.11 -0.2	2 7 7 +0.63 7 6 7 +0.91	6 6 -0.11 6 5 -1.11 6 7 +0.89 6 5 -1.11 6 4 -2.11	D2 M2 -0.56 S
+0.82 -1.29 +2.67 +1.19 +0.6 -0.51 -3.05 -0.64 +0.31 +0.4		44 44 *1.52 3 3 *0.52 3 3 *0.52 3 4 3 4 3 4 3 4 3 4 3 4 3 4 3 4 3 4 3	4 3 -0.03 4 3 -0.03 P2 P2 P2 -0.97
-1.14 -3.15 -0.85 -1.16 +0.0 -0.19 -2.96 +1.44 +0.46 -0.1	1 6 6 -0.15 6 6 5 -0.85 0 6 6 +0.04 6 6 7 +1.44	66 44 -1.82 6 6 +0.46 6 5 -0.54 6 6 +0.46 6 5 -0.54 6 6 +0.46 6 4 -1.54	D2 M2 -0.32 M2 P2 -1.82 5 6 +0.18 1 M2 M2 H2 -0.10
-1.28 -3.50 -0.88 -0.93 -0.4	1 7 7 +0.00 7 7 6 <mark>-0.88</mark>		7 7 •0.26
-4.36 -4.80 -4.17 -4.08 -4.4 -1.70 -3.19 -1.44 -1.39 -1.2	0 4 2 -2.19 4 4 2 -1.44	44 22 -1.39 4 2 -1.39	P2 D1 -0.86 P2 9
-2.03 -3.81 -4.61 -1.34 +0.1 -1.47 -3.50 +0.60 -0.64 -2.3		77 55 -1.67 7 6 -0.67 7 4 -2.67 55 44 -0.31 5 3 -1.31	7 7 •0.49 D2 D2 •0.49
-3.86 -4.34 -3.63 -3.55 -4.0 -2.24 -3.65 -3.59 -1.50 -1.1	1 5 4 -3.63	44 55 33 -1.50 5 3 -1.50	5 4 -0.30 M2 P2 -0.30 M2 M1 -3.30
-0.26 -2.34 +0.38 +0.45 -0.0	1 5 4 -0.34 5 4 4 +0.38	44 44 *0.45	P2 P2 -0.01 3 4 -0.01 P2 P2 -0.01 1
-1.15 -2.84 -0.82 -1.08 -0.3	4 6 6 2 5 5 -0.34 5 5 4 -0.82	x 5 x 4 x 5 4 5 5 5 3 -1.75	M2 P2 -0.99 M2 P2 -0.99 5 5 -0.01 3
-2.94 -5.38 -1.40 -2.79 -2.5 -0.44 -2.24 -1.11 -0.59 -0.1	0 8 4 -3.38 8 8 6 -1.40	88 55 -2.46 8 4 -3.46	D2 P2 -3.17 D2 P2 -3.17 7 6 -1.17 1 4 3 -0.45 P2 D1 -0
+0.27 <mark>-2.05</mark> +1.94 +0.33 +0.6	4 6 7 +1.45 6 5 7 +1.94	6 5 -0.00 6 5 -0.00 6 5 -0.00 6 6 6 +1.00 5 5 -0.00	M2 M2 +0.30
-0.15 -1.84 +0.19 -0.41 +1.0 -0.38 -1.79 +0.67 -0.15 -0.3		3 32 +0.02 5 4 -0.75 5 4 -0.75 5 4 -0.75 5 5 5 +0.25 5 4 -0.75 5 3 3 2 -0.48	M2 D2 +2.01 5
+0,13 -2.00 -0.40 +0.69 +1.3 +0.60 -1.84 +2.19 +0.92 +0.8		55 55 +0.69 5 4 -0.31 5 5 5 +0.25 5 5 +0.25 5 6 +1.25 5 6 +1.25 5 5 +0.69 5 4 +0.25	5 6 •1.35 5 6 •1.35 M2 •0.51 5 M2 M2 •0.51 5
	x 9 x 7	x 8 x 9	x M2
-0.20 -2.34 -1.19 -0.08 +0.1 -0.68 -2.05 -1.06 -0.00 -0.2	8 6 6 +0.66 6 6 6 +1.19 0 6 7 +1.45 6 5 4 -1.06	6 5 40.25 6 4 -0.75 6 4 -0.75 6 6 5 40.25 5 4 -0.75 6 5 -0.00 6 5 -0.00 6 4 -1.00 5 5 -0.00 5 4 -1.00	M2 M2 M2 -0.51 S
-0.36 -2.74 +0.70 +0.40 -0.2 -0.88 -2.55 -1.06 -1.67 +1.67	3 6 6 +0.26 6 6 6 +0.70 4 6 6 +0.45 6 5 4 -1.06	55 43 -41.50 5 -0.27 6 4 -1.27 6 6 -0.73 6 6 -0.73 6 6 -0.73 6 3 -2.27	M2 M2 +0.10 5 6 7 +1.50 6 6 1+0.50 5 10 1 1 1 1 1 1 1 1 1 1 1 1 1 1 1 1
-0.15 -2.19 +0.56 -0.05 +0.6	4 4 4 -0.19 4 4 4 +0.56	44 43 +0.11 4 3 -0.39	M2 M2 +1.64 4 4 +0.14 P2 P2 +0.14 1
**0.17 **1.74 **1.11 **0.41 **0.5 **1.92 **1.55 **3.94 **3.00 **1.8	0 6 8 +2.45 6 6 9 +3.94		6 4 <mark>-1.20</mark> 3
-0.17 -2.50 +0.60 +0.02 +0.6 -0.67 -2.38 -1.06 -0.05 +0.0		55 44 -0.31 5 5 +0.69 4 3 -0.05	M2 M2 *0.85 M2 M2 *0.85 M2 M2 *0.85
*1.53 <mark>-1.50</mark> *2.60 *3.02 *1.3	5 7 +2.01 5 5 7 +2.60	5 8 +3.69 5 6 +1.69 5 8 +3.69 5 6 +1.69 5 5 +0.69	5 5 +0.35 5 6 8 +2.19 5 5
-0.99 -2.15 -0.85 -0.82 +0.1 -0.94 -2.66 -0.98 -0.90 +0.1	9 5 4 -0.66 5 4 3 -0.98	44 33 -0.90	M2 M2 +1.19 M2 P2 -0.31 5 4 -0.31 2
-1.04 -3.15 -0.16 -0.82 -0.6 -0.64 -3.46 -0.56 -0.80 -0.2	7 6 5 -0.96 6 6 5 -0.56	66 75 -0.82 6 4 -1.82 6 4 -1.82 6 6 +0.18 6 4 -1.82 66 76 +0.96 6 6 3 -2.54	D2 M2 -0.32 S M2 -0.00 M2 -0.32 M2 -0.00 M2 -0.00 M2 M2 M2 -0.00 M2 M2 -0.00 M2 M2 M2 M2 M2 M2 -0.00 M2
-0.69 -2.96 -0.56 +0.13 -0.1 -1.85 -2.19 -1.30 -1.72 -2.1	0 6 6 +0.04 6 6 5 <mark>-0.56</mark>	6 5 -0.54 6 5 -0.54 6 5 -0.54 6 5 -0.54 6 7 +1.46 6 5 -0.54	M2 M2 -0.10 5
-1.01 -3.30 -0.17 -0.74 -0.3	0 5 3 <mark>-1.80</mark> 5 5 4 -0.17	44 33 -1.08 4 4 -0.08	M2 M2 +1.04 M2 P2 -0.46 5 5
-4.36 -4.80 -4.17 -4.08 -4.4		4	
Guidance Quals R	AG Progress Dashboard Attainment I	Dashboard Headlines Groups EBacc Subjects Tren	nd Disadvantaged Data 🕂
κΩκ			



		EN	GLISH	AND	MAT	HS						
ENGLISH I	LANGUAGE	(GCSE 9-1)	ENGLISH L	ITERATURE	(GCSE 9-1)	MA	THS (GCSE 9	9-1)	П			
9 8	765432	10	9 8	765432	10	987654321U						
79.1%	57.1%	+0.13	75.8%	0.0%		65.9%	49.5%	-0.41				
TARGET	PREDICTION	PROGRESS	TARGET	PREDICTION	PROGRESS	TARGET	PREDICTION	PROGRESS	~			
6	7	+1.66	6			5	5	+0.19				
4	3	-0.29	4			3	3	+0.67	Н			
5	6	+1.01	5			5	4	-0.40	H			
6	7	+1.66	6			5	7	+2.19	H			
x	9					X	7					
6	6	+0.66	6			6	6	+1.19				
6	7	+1.45	6			5	4	-1.06				
6	6	+0.26	6			6	6	+0.70				
6	6	+0.45	6			5	4	-1.06				
4	4	-0.19	4			4	4	+0.56				
4	4	+0.27	4			4	4	+1.11				
6	8	+2.45	6			6	9	+3.94				
5	5	+0.00	5			5	5	+0.60				
4	3	-0.88	4			4	2	-1.06				
5	7	+2.01	5			5	7	+2.60				
6	6	-0.15	6			6	5	-0.85	╽╽			
5	4	-0.66	5			4	3	-0.98				
6	6	-0.15	6			6	6	+0.16				
6	5	-0.96	6			6	5	-0.56				
6	6	+0.04	6			6	5	-0.56				

	EBACC QUA																				
	(GCSE		BIOL	OGY (G	GCSE 9-1)	СНЕМ	ISTRY (GCSE 9-1)	PHYS	SICS (G	CSE 9-1)	GEOGRAPHY (GCSE 9- 1)			HISTORY (GCSE 9-1)			FRENCH (GCSE 9-1)			
		7 76 66 65 3 32 22 21	9.8	7654	3 2 1 U	987654321		3 2 1 0	9876543210		9876543210			9876543210			9876543210				
	-0.3			+0.2	26		-0.2	27		+0.:	15	-0.6		88	+0.0		09	-0.8		87	
TARGET	EDICTION	PROGRESS	TARGET	DICTION	PROGRESS	TARGET	DICTION	PROGRESS	TARGET	EDICTION	PROGRESS	TARGET	DICTION	PROGRESS	TARGET	DICTION	PROG RESS	▼ TARGET	DICTION	PROG RESS	
			5	4	-0.75	5	4	-0.75	5	4	-0.75				5	5	+0.25	5	4	-0.75	
33	32	+0.02										3	2	-0.48							
55	55	+0.69													5	5	+0.69	5	4	-0.31	
			5	5	+0.25	5	5	+0.25	5	6	+1.25	5	6	+1.25				5	5	+0.25	
X	88														X	8		х	9		
			6	5	+0.25	6	4	-0.75	6	4	-0.75				6	5	+0.25	5	4	-0.75	
			6	5	-0.00	6	5	-0.00	6	4	-1.00				5	5	-0.00	5	4	-1.00	
			6	5	-0.27	6	4	-1.27	6	6	+0.73	6	6	+0.73				6	3	-2.27	
55	43	-1.50													5	3	-2.00				
44	43	+0.11													4	3	-0.39				
44	43	+0.58													4	3	+0.08				
_			6	8	+3.00	6	8	+3.00	6	8	+3.00	_			6	7	+2.00	6	6	+1.00	
55	44	-0.31													5	5	+0.69				
44	33	-0.05													4	3	-0.05				
			5	8	+3.69	5	6	+1.69	5	8	+3.69		_	0.00	5	6	+1.69	5	5	+0.69	
<u></u>		0.00	6	4	-1.82	6	5	-0.82	6	5	-0.82	6	5	-0.82	_		0.00	6	3	-2.82	
44	33	-0.90	_	_	0.00	_	_	4.00	_	_	4.02	_	_	.0.45	4	3	-0.90	_	_	4.00	
	76	10.05	6	5	-0.82	6	4	-1.82	6	4	-1.82	6	6	+0.18				6	4	-1.82	
66	76	+0.96	_	5	0.54	6		0.54	-		0.54	6	6	+0.46	-	7	11.46	6	3	-2.54	
			6	5	-0.54	О	5	-0.54	6	5	-0.54				6	7	+1.46	ь	5	-0.54	



Option Subjects

-																								
DELTA											0	PEN (QU	ALS										
Academies Trust	FINE	ART (C	CSE 9-1)	PHOT		HY (GCSE	3D D	ESIGN (GCSE 9-1)	ENT	ERPRIS	E (BTEC)	PER		NG ARTS		HEALTH AND SOCIAL CARE (CAMBRIDGE			ORTS SI CAMBR	CIENCE			TY AND (WJEC
2026 Cohort (Year 10) Progress RAG					9-1					D2* D	0 M/O D1	2 D1 M1 P1	nor n	(BTE)			NATION	NAL) 2 D1 M1 P1		NATIOI	NAL) 2 D1 M1 P1		AWAR	RD)
Progress RAG	9.8	7654	3210	9.8	7654	3210	9.8	7654	3210	D2 D1	U	2 DI MI PI	<i>DE D</i>	U		<i>D2 D</i>	U		02 0	U		DE DE	P1 U	
Pupils: 106 / PP pupils: 0 (0%)		+0.	24		+0.	86		+0.	51		+0.!	57		+0.	36		+0.	18		+0.	25		-0.0)5
	TARGET	PREDICTION	PROGRESS	TARGET	PREDICTION	PROGRESS	TARGET	PREDICTION	PROGRESS	TARGET	PREDICTION	PROGRESS	TARGET	PREDICTION	PROGRESS	TARGET	PREDICTION	PROGRESS	TARGET	PREDICTION	PROGRESS	TARGET	PREDICTION	PROGRESS
PUPIL		PRED	8		PRED	<u>8</u>		PRED	PRG		PRED	PRC		PRED	PRG		PRED	<u>8</u>		PRED	PR		PRED	8
	. 🔻	~	_	_	_	_	~	~	~	-	-	↓ ↑	~	_	~	~	-	~	~	_	~	~	~	_
				3	5	+3.10										D1	M1	+0.10	D1	P1	-0.65			
							5	5	+0.80													M2	P2	-0.20
	7	4	-2.30										D2	P2	-2.30									
										M2						M2						M2		
							5	5	+0.00										M2	M2	+0.50			
				5	6	+1.50										M2	P2	-0.50				M2	M2	+1.00
										M2	M2	+1.70							M2	M2	+1.70			
	5	5	+0.20	5	5	+0.20							M2	M2	+0.70									
				4	5	+1.80	4	5	+1.80													P2	P2	+0.80
										P2	P2	+2.00									<u> </u>			
																M2	M2	+0.70				M2	M2	+0.70
																			P2	M2	+1.50	P2	M2	+1.50
				5	5	+0.30										M2	M2	+0.80				M2	P2	-0.70
																						M2	M2	+0.30
				4	5	+1.40				P2	P2	+0.40							P2	P2	+0.40			
	5	5	+1.10	5	5	+1.10				M2	D2	+3.10												
				5	5	+0.70	5	5	+0.70							M2	M2	+1.20						
	7	5	-1.10	7	5	-1.10				D2	M2	-0.60												
				3	5	+2.90										D1	D1	+0.90				D1	P2	+1.90



Drop Down Days



After School Interventions



Intervention Timetable

Monday – Photography (targeted students only)

 Wednesday – Sport Science / Health & Social / Art (targeted students only)

- Thursday 3D design
- Friday Performing Arts (Only every other Friday)



How you can help

- No holidays/avoidable time off
- Punctuality especially on a morning
- Home learning
- Support intervention
- Drop down days
- Hand in deadlines
- Contact with school Miss Carnell



Mrs Hunt

Head of Performance Faculty



Performing Arts (BTEC)

<u>Y10</u>

- September January: Component A Exploring the Performing Arts (30%)
- February June: Component B developing skills & techniques in the Performing Arts (30%)
- Coursework: 60% of the overall grade

<u>Y11</u>

- Sept Jan Component C preparation
- Jan is the start of the 12-week exam window Responding to a brief (40%)

Intervention – Every other Friday 2:30 – 3:15





Sport Science (OCR)

<u>Y10</u>

- September Feb ½ Term: R181 (40%)
- February September (Y11): R182 (20%)
- Coursework: 60% of the overall grade

<u>Y11</u>

October – Jan: R180 (40%)

Intervention – Wednesdays 2:30 – 3:15







Health & Social Care (OCR)

<u>Y10</u>

- September Feb ½ Term: R133 (**30%**)
- February July: R134 (30%)
- Coursework: 60% of the overall grade

<u>Y11</u>

• September – January: R132 (**40%**)

Intervention – Wednesdays 2:30 – 3:15







Mrs Arnfield

Head of Art, Technology and IT Faculty

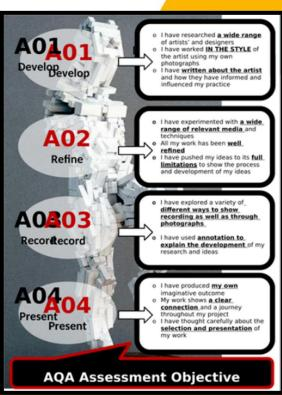


3D Design

- Sept February ½ Term- MINI PROJECT- SPEAKER
- February December- MAIN PROJECT LIGHT 60% overall GCSE grade.
- January Yr 11- External Set Task-
- 40% overall GCSE grade.
- 10 HOUR MAKING EXAM
- Intervention Every Thursday 2:30-3:15








Art

- Sept February 1/2 Term- MINI PROJECT- Portraiture
- February December- MAIN PROJECT Personal Project

60% overall GCSE grade.

- January Yr 11- External Set Task-
- 40% overall GCSE grade.
- 10 HOUR MAKING EXAM
- Intervention Targeted- Wednesday 2:30-3:15






Photography

- Sept February 1/2 Term- MINI PROJECT-
- **February December-** MAIN PROJECT 60% overall GCSE grade.
- January Yr 11- External Set Task-
- 40% overall GCSE grade.
- 10 HOUR MAKING EXAM
- Intervention Targeted- Monday 2:30-3:15





Enterprise

• 21st November- Component 1

Research a small - medium local enterprise of their choice.

- Task 1 aims and activities of that enterprise, the skills and characteristics of the entrepreneur
- Task 2 what research methods the entrepreneur uses to gather feedback and research on competitors
- Task 3 looking into what internal and external factors may affect the business (PEST & SWOT) Completed on DDD next week.
- January May Component 2

Create their own enterprise idea-

- 2-3 business ideas
- £50 budget
- May- December- Component 3 (Exam Prep)
- Exam January of Yr 11



Hospitality & Catering

Easter Half Term- Unit 2

- practise practical exam February
- Year 10 practical exam March (4hrs cooking)
- Year 10 controlled assessment completed by Easter

Two dishes to meet the brief which will be shared in January. Students need to be practising cooking two dishes (and accompaniments) at home. The dishes can be starters, main courses, or desserts.

May- Dec- UNIT 1 (Exam Prep)

Sit Exam January Yr 11



How you can help

- No holidays/avoidable time off
- Punctuality especially on a morning
- Home learning
- Support intervention
- Drop down days
- Hand in deadlines
- Contact with school Miss Carnell



Thank You



